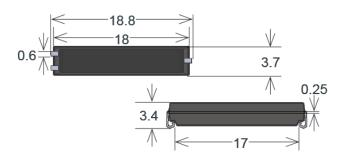


Series Datasheet standexelectronics.com

## **MK01** Series Reed Sensors

- Features: Supplied in Tape & Reel, J-Lead, Excellent for Low Power Operations
- Applications: On/Off Control Switch, Position Detection, Switching Element & Others
- Markets: Appliance, Telecommunication, Security, Medical & Others



Part Description: MKO1-X

Magnetic Sensitivity

B, C/H, D/I, E/K

See page 2 for Glossary

Customer Options	Switch	Switch Model		
Contact Data	66	90	Unit	
Rated Power (max.) Any DC combination of V&A not to exceed their individual max.'s	10	10	W	
Switching Voltage (max.) DC or peak AC	180	175	V	
Switching Current (max.) DC or peak AC	0.5	0.5	А	
Carry Current (max.) DC or peak AC	1.0	1.0	А	
Contact Resistance (max.) @ 0.5V & 50mA	150	150	mOhm	
Breakdown Voltage (min.) According to EN60255-5	0.2	0.2	kVDC	
Operating Time (max.) Incl. Bounce; Measured with w/ Nominal Voltage	0.5	0.7	ms	
Release Time (max.) Measured with no Coil Excitation	0.05	1.5	ms	
Insulation Resistance (typ.) Rh<45%, 100V Test Voltage	10 <sup>10</sup>	10 <sup>9</sup>	Ohm	
Capacitance (typ.) @ 10kHz across open Switch	0.3	1.5	pF	

Version 02 Page 1 28 Feb 2019 M. Reizner



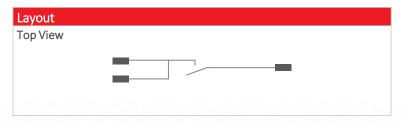
Series Datasheet standexelectronics.com

## **MK01** Series Reed Sensors

Housing and Lead Specifications			
Housing Material	Mineral Filled Epoxy		
Case Color	Black		

Environmental Data	Unit	
Shock Resistance (max.) 1/2 sine wave duration 11ms	30	g
Vibration Resistance (max.)	20	g
Operating Temperature	-20 to 130	°C
Storage Temperature	-35 to 130	°C
Soldering Temperature (max.) 5 sec. max.	260	°C

Glossary Contact Form				
Form A	NO = Normally Open Contacts SPST = Single Pole Single Throw			
Form B	NC = Normally Closed Contacts SPST = Single Pole Single Throw			
Form C	Changeover SPDT = Single Pole Double Throw			



Glossary Magnetic Sensitivity							
Sens. (Form A, B)	А	В	С	D	Е	F	G
Sens. (Form C)			Н		K		
AT	05-10	10-15	15-20	20-25	25-30	30-35	35-40



## Handling & Assembly Instructions

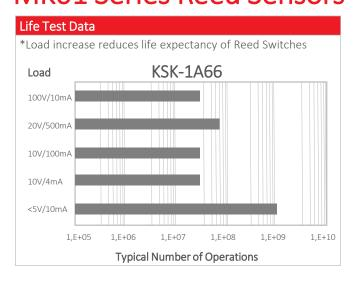
- Use proper lead clamping or heat sinking techniques to prevent mechanical and/or heat stress during, soldering, and welding
- Mechanical shock as the result of dropping the reed sensor typically from a distance of greater than 12" may change it's magnetic sensitivity and/or destroy the sensor

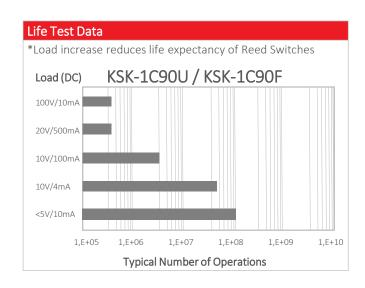
Version 02 Page 2 28 Feb 2019 M. Reizner



Series Datasheet standexelectronics.com

## **MK01 Series Reed Sensors**





Please note: All technical specifications on this series datasheet refer to the standard product range. Modifications in the sense of technical progress are reserved. For general information only. For more specific information, please consult the product datasheet, available upon request.

This series datasheet could contain technical inaccuracies or typographical errors. Changes are periodically made to the information herein. These change will be incorporated in future revisions.

For deviating values, most current specifications and products please contact your nearest sales office.









Version 02 Page 3 28 Feb 2019 M. Reizner